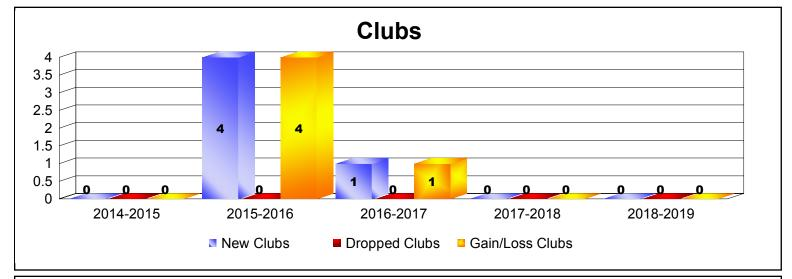
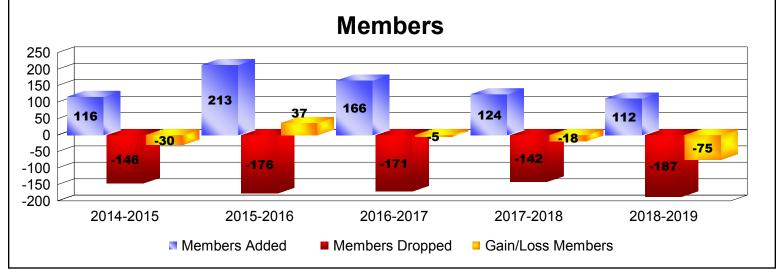
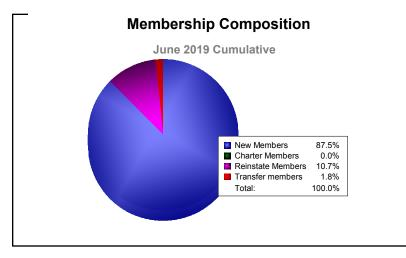
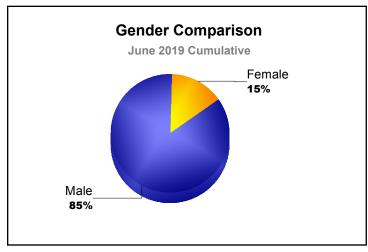
District 110CO As of June 2019 Cumulative

Year	New Clubs	Dropped Clubs	Gain/ Loss Clubs	New Members	Charter Members	Reinstate Members	Transfer Members	Total Member Added	Total Members Dropped	Gain/ Loss Members
2014-2015	0	0	0	105	0	6	5	116	-146	-30
2015-2016	4	0	4	109	86	15	3	213	-176	37
2016-2017	1	0	1	141	20	4	1	166	-171	-5
2017-2018	0	0	0	118	0	3	3	124	-142	-18
2018-2019	0	0	0	98	0	12	2	112	-187	-75
Average	1	0	1	114	21	8	3	146	-164	-18









MBR0065 Page 1 of 1 10/3/2019 3:08:17PM